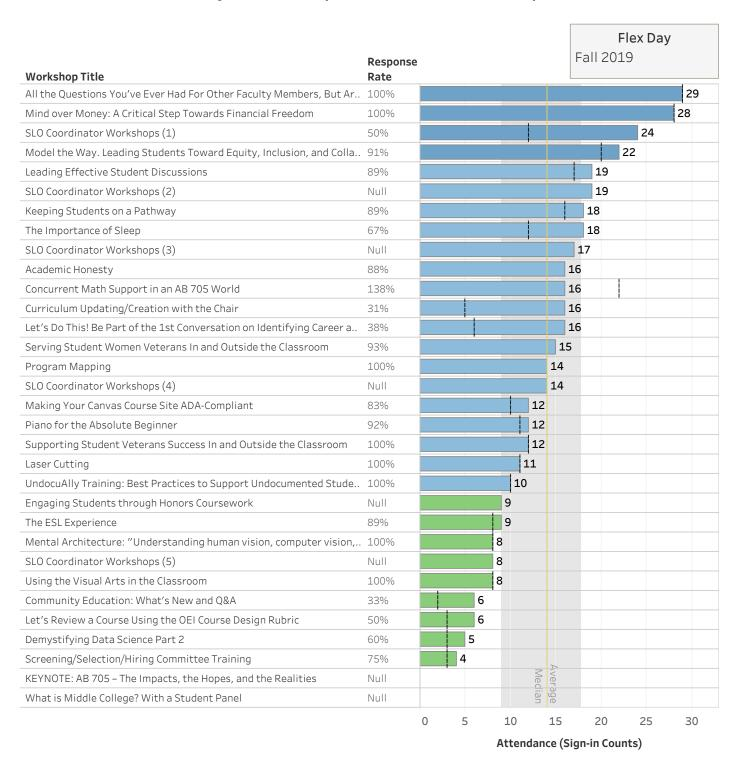
LPC FLEX Days: Overall Comparison Workshop Attendance and Response Rate



Total Attendance (Attendees x Workshops)

LPC FLEX Day: Workshop Attendance and Response Rate



Created: 12/9/19

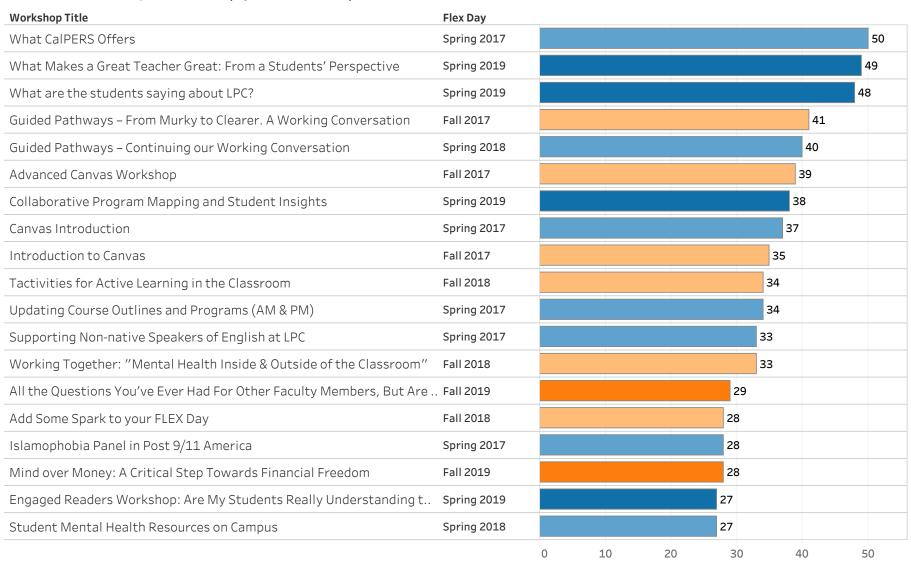
LPC FLEX Day (AII): TOP 18 Workshops Offered (by Attendance)




LPC Flex Day: All

Created: 12/9/19

TOP 18 Workshops Offered (by Attendance)



LPC FLEX Day (All): BOTTOM 18 Workshops Offered (by Attendance)



LPC Flex Day: All

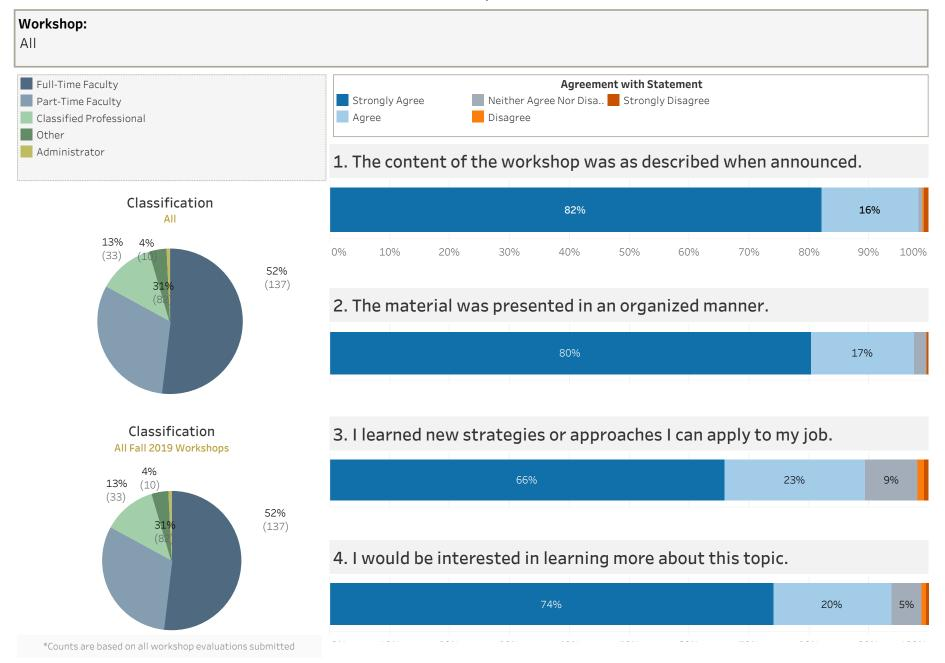
Created: 12/9/19

TOP 18 Workshops Offered (by Attendance)

Workshop Title	Flex Day	
Chi-Gong Chi-Gong	Spring 2019	9 0
Engaging Students Through Honors Coursework: How, When, and Why	Spring 2019	9 0
Chi-Gong	Fall 2018	2
Understanding the Student Press	Fall 2017	2
CTE Tutoring CenterWhat Does that Look like to You?	Fall 2017	3
ISLO Mapping Activity	Spring 2017	3
Canvas Drop-In Training	Spring 2017	7 4
Faculty Evaluation Training	Fall 2018	4
Guided Pathways Workgroups: Data Collection / Analysis	Fall 2018	4
Screening/Selection/Hiring Committee Training	Fall 2019	4
The Professional Learning Network	Fall 2017	4
Chi-Gong	Spring 2018	5
Demystifying Data Science Part 2	Fall 2019	5
Guided Pathways Workgroup: Student Experience / Student Voice / Student	Fall 2018	5
How to Land the Next Promotion for Classified Professionals	Spring 2019	5
Promoting Student Health	Fall 2017	5
Using the OEI Online Course Design Rubric to Meet Accreditation Standards	Fall 2017	5
		0 5 10 15 20 2

LPC Fall 2019 FLEX Day: Workshop Evaluation Results

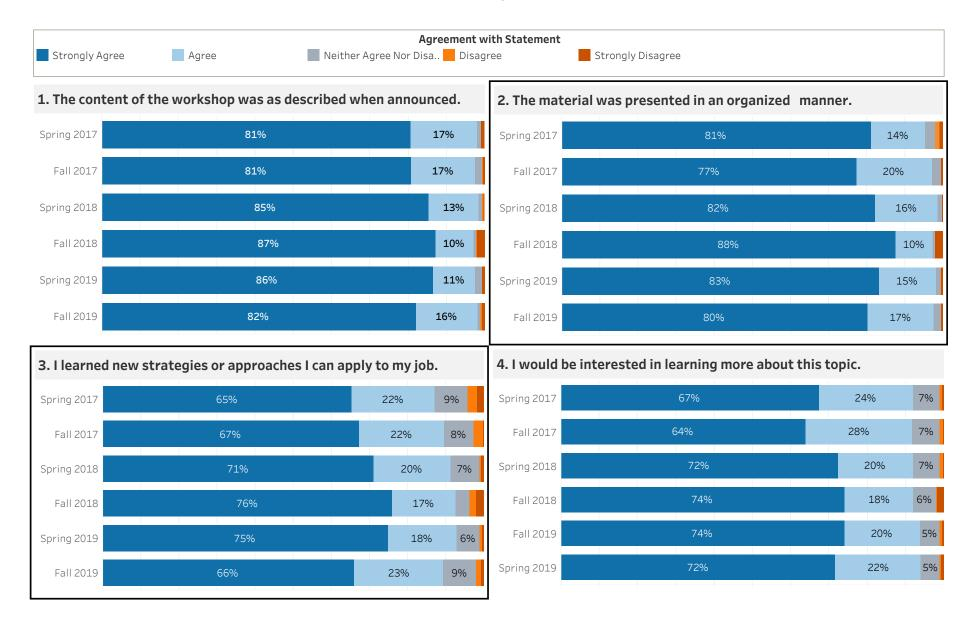
NOTE: Data will not show if workshops had less than 10 evaluations.



Created: 12/9/19

LPC FLEX Day (All): Workshop Evaluation Results

NOTE: Data will not show if workshops had less than 10 evaluations.



Created: 12/9/19

LPC FLEX Days: Overall Comparison by Employee Classification Workshop Evaluation Responses

