# ATTENDANCE AND GRADE REPORTING MANUAL 2022-2023



Office of Admissions and Records



### TO THE LAS POSITAS COLLEGE FACULTY:

This manual has been prepared to provide an overview of the forms and procedures associated with grade and attendance reporting. Understanding each step of these procedures will assist you in maintaining complete accurate records, which form the basis of our college funding and preserve the integrity of our student records/grades. Timely submission of your reports throughout the semester is critical and strictly enforced; therefore, it is important that you familiarize yourself with the enclosed information.

Included in this handbook is information regarding CLASS-Web for Faculty. Additional information is available through CLASS-Web at http://banner-web.clpccd.cc.ca.us:7000.

For assistance, please see Jeff Lawes in the SSA Bldg. Rm 1670E, Monday – Friday, 8am – 5pm.

If he is not available and you need immediate assistance please visit the Office of Admissions and Records in the SSA Bldg, Rm 1670, Monday, Wednesday, & Thursday from 9am - 5pm, Tuesday 9am - 6pm, and Friday from 9am - 1 pm.

We look forward to working with you. Best wishes for a successful year!

Sincerely,

Tamica Ward
Dean of Enrollment Services

# ADMISSIONS AND RECORDS

Admissions and Records Staff
Tamica Ward Dean of Enrollment Services424-1542
LaShawn RaybonSenior Administrative Assistant424-1543
John ArmstrongStudent Records Evaluator
Jocelyn SantosStudent Records Evaluator
VacantStudent Records Evaluator
VacantDegreeWorks Coordinator424-1557
Jeff Lawes
VacantA&R Assistant II424-1549 Residency
Kathleen Aubel
Barbara Chavez
Humberto Lopez
INTERNATIONAL STUDENT PROGRAM
Cindy Balero

### TABLE OF CONTENTS

Academic Calendar - Fall 2022 and Spring 2023	4
California Education Code Title 5	5
How to Find Course Deadline Dates	6
Attendance & Grade Rosters	7 - 19
Opening Day Roster	8
Waitlist Information	8
Add Authorization Numbers	9
How to Read Priority Numbers	9
Census Roster / Permanent Class Roster	10
Late-Add Procedures	11
"W" Roster (Automatic Withdrawal)	12
Problems Encountered when Checking Rosters	13
Grade Roster (Instructor Grade Report)	14
Pass/No Pass	15
Incompletes	16
Grade Policies	17
Grade Changes	17
Grade Change Deadline	18
Positive Attendance	
FERPA (Family Education Rights and Privacy)	20



**ALL INSTRUCTORS:** Please conduct all business with Jeff Lawes in the SSA Bldg, Rm 1670E, during his regular office hours of Mon – Fri, 8am to 5pm, by phone at 424-1553, or by email at Jlawes@laspositascollege.edu.

The Admissions and Records staff members are here to assist you. If you wish to speak to someone in particular, please use the individual numbers listed on the previous page.

### **ACADEMIC CALENDAR**

### Fall 2022

DATE	ACTIVITY	FACULTY RECEIVES
August 15	Convocation Day	
August 16	College Day	
August 17	Instruction begins (full-term classes only)	Opening Day Rosters
August 20	Instruction begins for Saturday classes	
September 2	Last day to ADD/DROP with No-Grade-of-Record (NGR) in person (full-term classes only) - A&R, Rm 1670	
September 3-4	College Closed Weekend (no Saturday/Sunday classes)	
September 5	HOLIDAY – Labor Day (no instruction)	
September 5	Last day to ADD/DROP with NGR online via Class-Web (full-term classes only)	Daily Add/Drop Activity Reports
September 6	CENSUS date (full-term classes only)	Census Rosters
September 23	Last day to request for Pass/No Pass (full-term classes only)	
TBA	Flex Day	
October 21	Deadline to apply for Degree/Certificate	
October 28	60% Point for Financial Aid	
November 10	Last day to Withdraw with a "W" in person (full-term classes only)	
November 11	HOLIDAY - Veteran's Day (no instruction)	
November 13	Last day to Withdraw with a "W" online via CLASS-Web (full-term classes only)	Automatic Withdrawal "W" Rosters
November 23-26	HOLIDAY - Thanksgiving Recess (no instruction)	
December 10	Last day of Instruction for Saturday Classes	
December 13	Last day of Instruction	Final Grade Rosters
December 17	Final Exams – Saturday classes only	
December 14-20	Final Examination Period	
Dec 21 – Jan 2	Winter Recess – No instruction	
January 2, 2023	INSTRUCTORS - Fall grades are due by 11pm via CLASS-Web	
		-

 ${\it PLEASE\ NOTE: The\ A\&R\ of fice\ will\ be\ closed\ for\ Winter\ Break.\ See\ website\ for\ dates.}$ 

### Spring 2023

DATE	ACTIVITY	FACULTY RECEIVES
TBA	HOLIDAY - Martin Luther King Jr. (no instruction)	
TBA	Instruction begins (full-term classes only)	Opening Day Rosters
TBA	Instruction begins for Saturday classes	
TBA	Last day to ADD/DROP with No-Grade-of-Record (NGR) in	
	person (full-term classes only) - A&R, Rm 1670	
TBA	Last day to ADD/DROP with NGR online via Class-Web (full-term classes only)	Daily Add/Drop Activity Reports
TBA	CENSUS date (full-term classes only)	Census Rosters
TBA	HOLIDAY - Presidents' Weekend (no instruction) College closed	
TBA	Last day to request Pass/No Pass (full-term classes only)	
TBA	Flex Day - 8 am to 4 pm	
TBA	Deadline to apply for Degree/Certificate	
TBA	60% Point for Financial Aid	
TBA	Saturday classes meet	
TBA	SPRING BREAK (no instruction/no Saturday classes)	
TBA	Last day to Withdraw with a "W" in person (full-term classes only)	
TBA	Last day to Withdraw with a "W" online via CLASS-Web (full-term classes only)	Automatic Withdrawal "W" Rosters
TBA	Last day of Saturday classes	
TBA	Last day of Instruction	Final Grade Rosters
TBA	Final Exams for Saturday classes	
TBA	Final Examination Period	
TBA	Commencement/Graduation	
TBA	HOLIDAY – Memorial Day	
TBA	Instructors - Spring grades due by 11pm via CLASS-Web	

For dates noted with TBA, please check the Registration Calendar on the Admission's page for the most up to date information <a href="http://www.laspositascollege.edu/admissions/academic-calendar.php">http://www.laspositascollege.edu/admissions/academic-calendar.php</a>

### CALIFORNIA EDUCATION CODE, TITLE 5

### CALIFORNIA CODE OF REGULATIONS

The laws governing enrollment (registration), attendance accounting, assignment of grades, and state audit procedures established for community college personnel are cited below.

### 1. REGISTRATION AND ENROLLMENT PROCEDURES

### Title 5 (58108)

"Procedures for registration and standards for enrollment in any course shall be only those which are consistent with these and other sections of Title 5 and uniformly administered by appropriately authorized employees of the district."

### **Open Enrollment in Courses**

### Board Policy (5127)

"Unless specifically exempted by statute, every course, course section, or class, the daily attendance of which is to be reported for State aid, wherever offered and maintained by the District, shall be fully open to enrollment and participation by any person who has been admitted to the college and who meets appropriate academic prerequisites."

### 2. INSTRUCTOR ATTENDANCE ACCOUNTING STANDARDS

### Title 5 (58030)

"The governing board of each district shall adopt procedures that will document all course enrollment, attendance and disenrollment information required by the provisions of this subchapter. Authorized procedures shall include rules for retention of support documentation which will enable an independent determination regarding the accuracy of tabulations submitted by the district to the Chancellor's Office as the basis of its claim for State support."

It is the official policy of the Chabot/Las Positas Community College District to comply with State attendance accounting regulations as published in the Education Code, in Title 5 and in the Student Attendance Accounting Manual (a Chancellor's Office publication).

Census Procedure - In general, the census week is the week nearest to one-fifth of the number of weeks in the primary term and applies only to credit courses scheduled regularly (with respect to the number of hours the course meets in each scheduled week), and scheduled conterminously with the district's primary term.

Positive Attendance Procedure - A record of actual hours of attendance will be submitted by instructors for students attending courses so designated.

### 3. POLICIES GOVERNING STUDENT ATTENDANCE

Policy on Class Attendance - It is assumed that each student will consider attendance an absolute requirement. It is the student's responsibility to attend every class the scheduled length of time. Excessive absences, tardiness, and leaving class early may be taken into consideration by instructors in assigning grades.

Reporting Absences - Absences should be cleared directly with instructors. Students should be advised to notify you in care of the College.

Excessive Absences - A student absent for a total of four consecutive or six cumulative instructional hours and/or two consecutive weeks of instruction may be dropped from that course by the instructor. This action constitutes an official termination of class enrollment and will be recorded.

You may not initiate the withdrawal of a student from your class after the automatic "W" date (Friday of the 12th instructional week). See page 17 for extenuating circumstances regarding a "W".

### 4. REPORTING POSITIVE ATTENDANCE

The Office of Instruction will indicate those classes for which positive attendance (actual count of sessions attended by each student) must be reported for State financial support purposes, and you will receive notification before you begin instructing such classes. You should keep your own attendance records. Once the course is completed, please enter the hours attended for each student on your online grade roster. If you have any questions regarding attendance and grading for a positive attendance course, please contact the Office of Admissions and Records immediately.

### **How to find COURSE DEADLINE DATES**

### Regular, full-term classes

- See Academic Calendar on page 2 in the current Schedule of Classes
   or -
- o Go to www.laspositascollege.edu/admissions/index.php and click on "Academic Calendar"

### **Short-term classes (Summer Sessions, Late-Start, Fast Track)**

CLASS-Web will generate beginning, ending, and census dates for that specific course and also the last days to add, drop with NGR, petition for P/NP, and withdraw.

### From the **STUDENT** menu on CLASS-Web:

- o click on "Student Services & Financial Aid"
- o click on "Registration"
- o click on "Check Class Deadlines."
- o enter the CRN for the course, select the correct term, and
- o click on Submit Query

### From the **FACULTY** menu on CLASS-Web:

- o click on "Faculty and Staff Menu"
- o then "Course Deadline dates for Students"
- o Enter CRN and select a term
- o click on Submit Query

# ATTENDANCE & GRADE ROSTERS

It is required by law that an instructor maintains accurate records documenting student attendance. It is critical that faculty submit all rosters online by the established deadlines.

# THE FOLLOWING ATTENDANCE ROSTERS WILL BE AVAILABLE ONLINE AND RELEASED AT THE APPROPRIATE TIME IN THE TERM:

### **Opening Day Class Roster**

- Available online 3 days prior to the start of your class.
- Closes 10 days after the start of class.
- Add authorization numbers are generated 2 days prior to the start of class, but must access the Opening Day Roster.
- Waitlist is generated. If you wish to add a student to your class, they should be added in the order they appear on the waitlist.

### **Census Report/Permanent Class Roster**

- Available online 3 days prior to the census date.
- Closes 7 days after the census date.

### "W" ROSTER (Automatic Withdrawal)

- Available online 3 days prior to the last date todrop.
- Closes 7 days after the last date to drop.

## **ATTENDANCE ROSTERS**

### **Opening Day Class Roster**

- Available online 3 days prior to the start of your class.
- Closes 10 days after the start of class.
- Lists the names and W-ID numbers of all students who are officially enrolled in your class prior to the first day of class.
- Also lists important deadline dates relevant to the course. (e.g.: NGR and W deadlines)
- If you access this roster 2 days prior to the start of class, Add authorization numbers will be generated, even if the class is not full. If you <u>do not</u> wish to generate Add numbers yet, access the "Faculty Class Roster" page found under the Faculty and Staff Menu tab on CLASS-Web.

### **Procedures**

The following steps are necessary to ensure an accurate account of all students who are actively enrolled as of Opening Day:

1. Review the roster carefully to verify active enrollment. No-shows may be dropped at this time by selecting the box beside the student's name and clicking the "SUBMIT" and then the "Confirm" button

Waitlist Information: Waitlist is an automatic registration feature in CLASS-Web that goes into effect when a class is closed and has reached its enrollment limit. Before the start of instruction, if a class is closed, students may place themselves on a waitlist anytime on or after their priority registration date. If a student drops and a seat becomes available, they will be notified via Zonemail that they have 72 hours to register for the class. If the student does not take action before the stated expiration date & time, the student loses their spot to the next student on the waitlist.

### **IMPORTANT!!**

Students should be directed to follow the instructions on how to add a class using an add authorization number and to do so immediately before the authorization number expires. (*Authorization numbers will expire on the course census date*).

### **Facts about Add Authorization Numbers**

- Each course will be assigned a different series of random ADD Authorization numbers.
- Only one number is to be assigned to each student you authorize to ADD into your class.
- Numbers can only be used once cross off your list as you use them.
- Students cannot register for your class without a valid Add Authorization Number.
- Add Authorization Numbers <u>expire</u> on the course <u>NGR</u> deadline (printed at the top of all rosters). Please announce these deadlines to your class during the first meeting.

### When will I receive Authorization Numbers?

### **For Full-Term Courses:**

Two (2) days before your class starts, "Add Authorization Numbers" will be generated when you access your Open Day roster (under "Attendance Reporting Rosters for add authorization numbers"), via CLASS-Web.

### **For Short-Term Courses:**

Two (2) days before your class starts, "Add Authorization Numbers" will be generated when you access your Open Day roster (under "Attendance Reporting Rosters for add authorization numbers"), via CLASS-Web.

**If you require additional Add Authorization Numbers**, simply contact Jeff Lawes at 424-1553 (*please have your 5 digit CRN number ready*). You will receive an additional Add Authorization Report the following business day.

# HOW TO READ PRIORITY NUMBERS (For Adding Classes) Example: If Priority Number is: 0 7 0 4 5 9 The last digit is a random number These first 2 numbers are only used to determine student's registration date The next 3 digits represent units completed and current in-progress units (LPC and Chabot) To determine ADD Priority, use only the last 4 digits (shown shaded above). Instructors will issue ADD Numbers according to highest priority number. DO ALL STUDENTS HAVE PRIORITY NUMBERS? No....here are the exceptions: 1. Returning Students will have their priority number activated for add number period only. 2. New Students will not have a priority number for their initial semester of enrollment.

3. Concurrent Enrollment (High School) Students will not have a priority number.

### **Census Report/Permanent Class Roster**

- Available online the 3rd or 4th week of instruction.
- Reflects all adds and drops submitted prior to Census day. They are issued for those classes which meet the state requirement for daily or weekly census.
- This roster represents the official enrollment that will be reported to the State for funding purposes. **Accuracy is critical!** Please use the following guidelines for completion:

### PER TITLE V, FACULTY ARE REQUIRED TO CLEAR THEIR ROLLS OF NO-SHOWS:

### Title V language (T 58004 - Application of Census Procedures):

Districts shall, according to procedures adopted by the governing board, clear the rolls of inactive enrollment. Inactive enrollment in a course is defined as follows:

### As of each census day, any student who has:

- (1) Been identified as a "no show" (This one is self-explanatory if a student never attended the course and his/her name is on the census roster, Faculty are required to drop the student).
- (2) Officially withdrawn from the course (These are the students who have dropped prior to census. Their names will be included on the faculty ADD/DROP report, but excluded on the CENSUS report).
- (3) Been dropped from the course (A student shall be dropped if no longer participating in the course, with the exception of extenuating circumstances. "No longer participating" includes, but is not limited to, excessive unexcused absences).

The "no longer participating" language is basically up to faculty interpretation. For example, in cases where the student only attended once, important factors to consider in deciding whether a student is active/inactive are the following:

- can the student successfully pass the course if he/she returns after the census date
- has the student followed the course attendance requirements

Ultimately, it is still the faculty's decision.

### **Procedures**

- Verify active enrollment student's name must appear on the Census Report to be considered officially enrolled.
- 2. Submit a late add request directly on Class-Web or a late add request form if you have a student who is <u>currently</u> attending the class but whose name does not appear on the census list. Please contact Jeff Lawes for assistance. Enrollment will only be accomplished when the student adds the class and pays any applicable fees.

<sup>\*\*</sup>See next page on how to complete a Late Add Form\*\*


# **LATE-ADDS – All Courses**

### Effective after "NGR" Deadline:



- ➤ A late add request by the faculty directly on Class-Web or the submission of a LATE-ADD FORM is required for students who have been attending since the first day.
- > Add Authorization Numbers no longer valid.
- > Remember that this action can now be done electronically in the Faculty & Advisors menu on CLASS-Web.
  - a) Either complete this function on CLASS-Web OR -
  - b) Complete a Late Add Form as shown below and submit it directly to Jeff Lawes in the Admission's office.

### Late Add forms are available on Class-Web



### **ATTENDANCE ROSTERS**

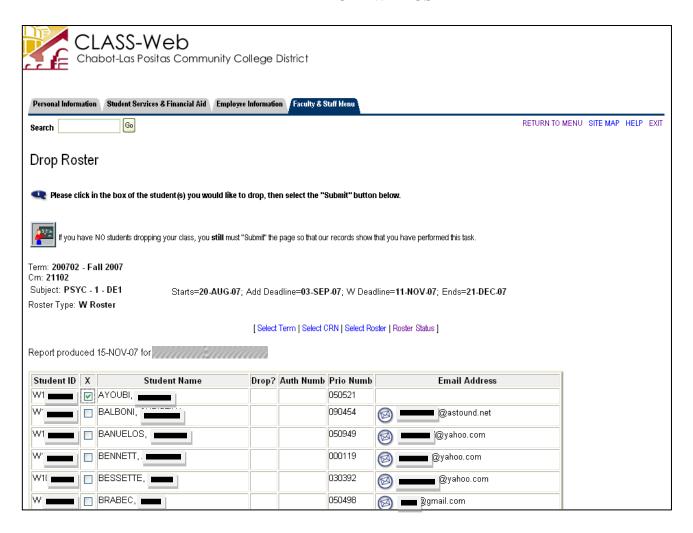
### "W" ROSTER (Automatic Withdrawal)

- Available online 3 days prior to the last date todrop.
- Closes 7 days after the last date to drop.

This is the last opportunity for you to drop students who have not been attending your class. After census, a student may drop your course until Friday of the 12<sup>th</sup> week of instruction. Students who are not dropped on the "W" Roster must be assigned a letter grade. (*Title 5 - Section 55758*)

- 1. **To drop a student**, select the box next to the student's name and click "Submit" and "Confirm".
- 2. "NGR's" will <u>not</u> be issued at this point.

### **EXAMPLE OF "W" ROSTER**



### **Problems Encountered When Checking Rosters**

These are some of the reasons why the name of a student who is attending a class does not appear on a roster:

- ➤ The student has not applied for admission. In this case, the student should be referred immediately to the Admissions & Records Office so that registration procedures may be completed.
- ➤ The student has been dismissed. Students who have been dismissed at the end of the preceding term may have pre-registered and may be attending classes when not authorized to do so. Their names may or may not appear on class rosters. Such students should be directed to the Dean of Student Services.
- ➤ Holds have been placed on a student's registration. Students who have an obligation to the College may have had a hold placed on their records. Such students may not register until the hold has been cleared. These students should be directed to the Office of Admissions & Records so that they can make arrangements to clear the hold with the issuing department.

### **Instructor Grade Report**

This report contains the names of all students officially enrolled in the course. A "W" notation will appear next to the name of the students who have withdrawn after the NGR period.

### INSTRUCTOR GRADE REPORT



### **GRADE ROSTERS**

### Pass / No Pass

In accordance with the Educational Code and the Administrative Code, Las Positas College has established a grading policy which adds the "P" (pass) and "NP" (no pass) grades to the standard letter grades (A, B, C, D, F) used in colleges and universities. Courses in which a "P" (pass) grade is earned will apply toward the 60 units required for graduation, but will not affect the student's grade point average. A maximum of 12 units of "P" may be attempted and applied toward the Associate in Arts Degree or Associate in Science Degree. A course in which a "NP" (no pass) grade earned will not apply toward graduation and will not affect the student's grade point average. An excess number of "NP" (no pass) grades will affect the student's progress ratio, resulting in a low figure.

### Las Positas College offers:

- 1. Some courses solely for a pass/no pass (P or NP) grade.
- 2. Some courses solely for a standard letter grade.
- 3. Some courses in which a pass/no pass grade **OR** for a standard letter grade.

The grade mode for each course is annotated in the Class Schedule. If a course grade mode is optional, students will be able to change the grade mode from grade to pass/no pass directly on Class-Web on or before the last day of the fifth week of the semester. The student's decision to opt for pass/no pass grade may not be reversed by either the student or the instructor at a later date. The "P" (pass) grade will be given to indicate completion of a course with "C" or better work. A student may repeat a course in which a grade of "D", "F", or "NP" is earned.

### **Incompletes**

For each student receiving a grade of "Incomplete", a REPORT OF INCOMPLETE GRADE contract form must be filed with the Office of Admissions and Records at the time grades are submitted. An "Incomplete" represents an agreement between the student and the instructor that the student will complete the work in the following semester. For this reason, at the time the "Incomplete" is requested, the student should be asked to sign the **REPORT OF INCOMPLETE GRADE** contract form. The form must also reflect the grade to be assigned if the "Incomplete" is not cleared by the following semester. Once the student has completed the coursework required, the instructor must complete and sign the bottom portion of the form verifying the grade and units to be awarded. Please leave online grades set to "NONE" on the grade roster for students receiving an "Incomplete" grade.



Office of Admissions & Records Building 700, First Floor 25555 Hesperian Blvd. Hayward, CA 94545

Office of Admissions & Records Building 1600, Second Floor 3000 Campus Hill Drive Livermore, CA 94551



### INCOMPLETE GRADE CONTRACT

In the event that you (the instructor) determines that the student's emergency and unforeseeable circumstances warrant an extension of the class, you may fill out this incomplete Grade Contract to give the student until the end of the following primary term to complete the coursework outlined below. A grade of "I" will be posted to the student's academic record, to be replaced by the final grade at the end of the following primary term (Title 5, Sec. 55023). If the class requires Canvas to complete the coursework, please be sure to indicate below in the Course Information section. It is the instructor's responsibility to contact the Canvas Coordinator to reinstate the student's access to Canvas.

This contract may ONLY be provided to and submitted by the instructor. Students may not submit this contract.

INSTRUCTIONS: (1) The instructor fills out the Course Information section. (2) The instructor provides this contract to the student to fill

out the Student Information and to their respective Admissions &						OR submits this form
to their respective Admissions &			IFORMATION		.a).	
	_				W	
	Last Name, First N	ame, Middle I	nitial			Student ID #
		COURSE IN	FORMATION			
Subject, Number, Section (e	.g. ENGL 1A V01):			CRN:		Units:
□ Summer   □ Fall   □ : 20		Class n-Person   □ l	Type Hybrid   □ Onlin	Gra	ade if work not co	mpleted:
☐Student requires Canvas f	rom/_	_/ to		<u></u>	□ Canvas Coo	rdinator Contacted
Work to be completed:						
Instructor Name			Instructor Sign	nature		Date
I understand that if I do not com Incomplete Grade Contract.		STREET, STREET, STREET, STREET, ST.	AGREEMENT instructor, I will be	e assigned	the grade and unit	s indicated on this
	Student :	Signature				Date
		OFFICE I	USE ONLY			
Comments:						
□ Yes  □ No Incomplete Entered	□ Yes   □ No Canvas Coordinato		A&R Staff:		Date	:
Date Incomplete Cleared:		Grade:			Units:	
Instructor Name	(Print)		Instructor Sig	gnature		Date
□ Final Grade Entered	□ Student Notifi	ed	A&R Staff:		Date:	

RB/TR: rev 4/8/19

### **GRADE POLICIES**

College grades are defined as follows:

<u>Grade</u>	Meaning	Grade Value
A	Excellent	4 grade points per unit
В	Above Average	3 grade points per unit
C	Average	2 grade points per unit
D	<b>Barely Passing</b>	1 grade point per unit
$\mathbf{F}$	Failure	0 grade point – units attempted with no units earned.
P	Pass	0 grade point – units earned no units attempted.
NP	No Pass	0 grade point – no units earned and no units attempted.
I	Incomplete	0 grade point – no units earned and no units attempted.

**"I"** (*Incomplete*) grades represent an instructor-student agreement that the student may complete the course work by the end of the following term or semester and receive an appropriate letter grade. If the student does not complete the course work before this deadline, the right of the student to make up the work is forfeited. The **"I"** will then be replaced with the alternate letter grade assigned by the instructor at the time the Incomplete was assigned.

### Administrative Symbol "RD"; Report Delayed

The administrative symbol "RD" may be assigned only by the Dean of Enrollment Services. It is to be used when there is a delay in reporting a grade due to extenuating circumstances. It is a temporary notation to be replaced by a permanent grade/symbol, as soon as possible. "RD" shall not be used in calculating grade point averages.

### GRADE CHANGES

If you find it necessary to change a student's grade, please complete a **REQUEST FOR GRADE CHANGE** form and submit it to the Office of Admissions and Records. Requests for a grade change must be made during the semester immediately following the semester/session for which the grade was assigned. Grade change forms will not be accepted if submitted by the student. The grade change will be processed only after it has been approved by the appropriate Division Dean. Once the corrected grade has been posted on the student's record, an updated unofficial transcript will be sent to the student and/or transfer institution as applicable. A notification is also provided to the instructor that the grade change has been made (*Article 9L.3*). The grade change is reported in Class-web and visible for both the instructor and the student.

### STUDENT GRADES

Please advise students that their **GRADES** will be posted on CLASS-WEB approximately 10 days after the last day of the final examination period. The Office of Admissions and Records is unable to respond to requests by students for their grades in specific classes.

### GRADE CHANGE DEADLINE PERIOD

Awarding grades to students is the responsibility of the instructor of the course in which the student is registered. Once awarded, grades are final. They may not be changed except where evidence is presented that an error has occurred.

When a student believes that an error has been made in the assignment of a grade, he or she should discuss the problem with the instructor. To correct an erroneous grade, a **REQUEST FOR GRADE CHANGE** form must be completed and presented to the Admissions and Records Office by the instructor. The Admissions and Records Office will forward the form to the appropriate Division Dean for approval.

Requests for a grade change must be made during the semester immediately following the semester/session for which the grade was assigned. Responsibility for monitoring personal academic records rests with the student.

Grade changes will not be made after the established deadline except in cases of extenuating circumstances. Requests for a grade change under this exception shall be made to the Vice President of Academic Services who may, upon verification of the circumstance(s), authorize the instructor of record to initiate the grade change. The student must present evidence of the extenuating circumstance(s). If the instructor of record is unavailable, the Campus Academic Fairness Committee or Student Grievance Committee will review the grade change request.


### Article 9P dated Jan 25, 2008 of the Agreement between the District and the Faculty Association states:

The Office of Admissions & Records shall notify each unit member in writing, either electronically or hardcopy, when a grade change for a course taught by that instructor is entered onto a student record. This notification shall occur within thirty (30) days of the grade change.

### **ATTENDANCE ROSTERS**

### REPORTING POSITIVE ATTENDANCE

The Office of Academic Services will indicate those courses for which positive attendance (*actual count of sessions attended by each student*) must be reported for the purpose of obtaining State financial support.



### Family Education Rights and Privacy Act (FERPA)

### Informational Guidelines for Las Positas College

### What is FERPA?

The Family Educational Rights and Privacy Act of 1974, also known as the Buckley Amendment, protects the privacy of student records. The Act provides for the right to inspect and review education records, the right to seek to amend those records, and to limit disclosure of information from the records. The Act applies to all institutions that are the recipient of federal funding.

### Who is protected under FERPA?

Students who are currently enrolled in higher education institutions or formerly enrolled, regardless of their age or status in regard to parental dependency. Students who have applied but have not attended an institution do not have rights under FERPA.

### Students and Parent Rights Relating to Educational Records

Students have a right to know about the purposes, content and location kept as part of their educational records. They have a right to gain access to and challenge the content of their educational records. They have a right to expect that information in their educational records will be kept confidential, disclosed only with their permission or under provisions of the law. Students have a right to permit or prevent disclosure of certain information in their educational records. Parents have the right to expect confidentiality of certain information about them in student records.

### **Educational Records**

Student educational records are specifically defined as records, files, documents and other materials that contain information directly relate to a student and maintained by the college or someone acting for the college according to policy.

### What is not included in an educational record?

- Sole-possession records or private notes held by educational personnel which are not accessible or released to other personnel
- · Law enforcement or campus security records which are solely for law enforcement purposes
- Records relating to an individual's employment by the institution (unless employment is contingent on student status)
- Records relating to treatment provided by a physician, psychiatrist, psychologist or other recognized professional or paraprofessional and disclosed only to individuals providing treatment
- Records of an institution which contain only information about an individual obtained after that personal is no longer a student at that institution (i.e., alumni records)

### Who would generally be permitted access without the student's written consent?

- School officials who have "legitimate educational interests" as defined in the college's annual FERPA notification
- Parents of a "dependent student" as defined by the Internal Revenue code
- The issuer of a judicial order or subpoena which allows the institution to release records without the student's consent, however, a "reasonable effort" must be generally be made to notify the student before complying with the order.

# When do you need consent to disclose personally identifiable information from an education record (including transcripts)?

With specific exceptions (listed above), a signed and dated consent by the student must be provided by the student before any disclosure is made.

The written consent must:

- Specify the records that may be disclosed
- State the purpose of disclosure
- Identify the party or class of parties to whom the disclosure may be made

These general guidelines are not intended to be legal advice. This document provides only a summary of FERPA. For further information regarding FERPA, you may contact either Jeanne Wilson, Vice President of Student Services at 424-1405 or Tamica Ward, Dean of Enrollment Services at 424-1542.

# Notes